Lincoln Electric®

Flextec™ 650

Processes

Stick, DC TIG, MIG, Flux-Cored, Arc Gouging

Product Number

K3278-1

Input Voltage

380/415-460/575/3/50/60

Input Current at Rated Output

3 Ph / 100% Duty Cycle: 57/52-47/38A

Rated Output

650A/44V/100%

Output Range

10 - 815 Amps

Weight/Dimensions (H x W x D)

74.8 Kg

555 x 409 x 745 mm

FLEXible TEChnology

This multi-process welder delivers up to 815 amps of welding power for a variety of applications, including construction and fabrication. It features an IP23 rating for outdoor operation and storage, and the latest inverter technology will save you real dollars on the utility costs associated with your welding operations.

FEATURES

- ► Flexible Multi-Process Capability Including stick, Touch Start TIG® (DC), MIG, flux-cored, CV submerged arc welding and carbon arc gouging with up to a 12.7 mm carbon.
- The Future is Nowsm You no longer have to pay a price premium to gain the advantages of inverter technology over conventional welders.
 - Faster arc response means smoother arc action and more consistent bead appearance.
 - Low power consumption results in daily operational cost savings.
 - Enhanced portability typically 50% less weight, size and footprint.
- ▶ Simple Operation The user interface is designed with the operator in mind. Set up is easy for even the most novice welder.
- ▶ Bright Digital Amp and Volt Meters Easy to monitor, even in sunlight, and presettable for precise procedure control.
- ▶ Compact, Durable Case Tough IP23 enclosure ensures the Flextec™ 650 will withstand extreme field environments.
- ► Fully Adjustable Hot Start Turn it to zero for thin material or dial it up to get the extra starting amperage you need for thick, rusty or dirty material.
- ▶ Variable Arc Control In stick mode, vary the arc force to obtain the "soft" or "crisp" arc you want as conditions require. In CV modes, vary the pinch or inductance to control spatter, fluidity and bead appearance.

APPLICATIONS

- Construction
- **Fabrication**
- **Automotive**
- **Production**
- Education



WHAT'S INCLUDED

K3278-1 Base Unit Includes:

- Power Source
- Input Filter Assy

RECOMMENDED WIRE FEEDERS

- LF-72. LF-74
- LN-10. DH-10
- Activ8™
- LN-25 PRO, LN-25 PRO Dual Power
- LN-7, LN-8, LN-9, NA Series, LT-7

INPUT











FEATURES CONT'D

- Full-Featured Remote Control Capability Use a foot pedal or hand control to remotely vary output up to 30.5 m away.
- **Desert Duty® Rated** Welding outputs are rated for extreme temperature operation up to 55°C.
- **C-Tick Compliance** Specialised input filter assembly (Electrical installation required)
- Built in VRD Designed to fail- to- safe factory fitted. VRD offers additional protection for the operator. The VRD operates in CC Mode.







Flextec™ 650


TECHNICAL SPECIFICATIONS

Product Name	Product Number	Input Power	Rated Output Current/ Voltage/ Duty Cycle	Input Current @ Rated Output	Output Range	H x W x D mm	Net Weight kg
Flextec™ 650	K3278-1	380/415- 460/575/3/50/60	650A/44V/100% 750A/44V/60% Desert Duty™ Rated: 600A/44V/100%/55°C 650A/44V/50%/55°C 750A/44V/30%/55°C	57/52-47/38A 61/55-50/40A	10-815 Amps	554 x 409 x 584	74.8

KEY CONTROLS

- 1. Digital Amp Meter
- 2. Output Control
- 3. Welding Process Mode
- 4. Hot Start Control
- 5. Local/Remote Output Switch
- 6. Weld Output Terminal
- 7. Digital Volt Meter
- 8. Reversible Handles (Patent Pending)
- 9. Power On/Off
- 10. Arc Control
- 11. Weld Terminal On/Off Switch
- 12. 14 pin Feeder Control Connection
- 13. 6 pin Remote Control Connection
- 14. Wire Feeder Input Voltage Switch
- 15. Feeder Meter Polarity Switch
- Circuit Breakers for Wire Feeder Connection
- 17. Input Power
- Circuit Breaker for 115V Auxiliary Power Receptacle
- 19. 115V Auxiliary Power Receptacle
- 20. Access Panel for Input Power Reconnect
- 21. Optional GFCI protection knockout
- 22. CE Filter (not shown)





QUALITY AND RELIABILITY

Tough PC Boards - Encapsulated components and protective trays provide best-in-class environmental protection from dust and humidity.

Fan-As-Needed™ - Reduces power consumption, dirt intake and damaging thermal cycling.

Protected Electrical Connections - Help ensure long-term reliability in unforgiving environments

Temperature and Dirt Resistant - Double insulation and epoxy on all primary components. **Repeated Life and Reliability Testing** - Salt, rain, humidity, drop, jerk, vibration, impact and others

IP23 Rated — While the fan is operating, the machine is subjected to a rain shower that directs water 60 degrees from vertical. While the machine is still wet, it must withstand a high voltage dielectric test and an insulation resistance test.



Among other tests, Flextec™ models are subjected to extreme temperature environmental testing, including heat, cold, humidity, rain and dust.



ENERGY SAVINGS

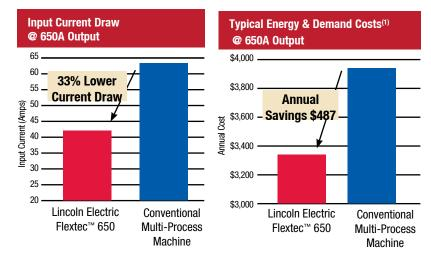
The inverter technology of the Flextec $^{\text{\tiny{TM}}}$ 650 yields a higher efficiency and power factor compared to similar conventional power sources.

Flextec™ Energy Savings							
	Lincoln Electric Flextec™ 650	Conventional Multi-Process Machine					
Efficiency @ 650 Amps	90%	83%					
Power Factor @ 650 Amps	.88	.72					

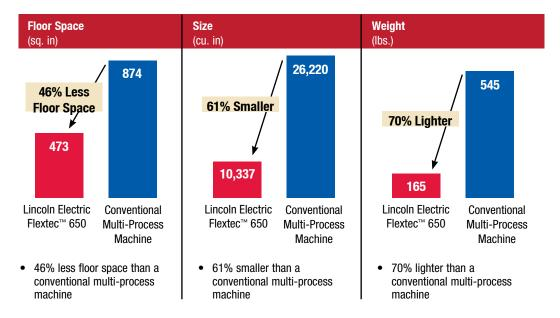


The Result is:

- Lower input current at the same output saves on input cable and fuse costs.
- · Lower power consumption results in annual operating cost savings.



 Based on: Two shifts, 8 hrs/day 5 days/week, 50 weeks/yr, 30% Operating Factor. Electric Rates of \$0.07/KWH and a demand charge of \$8/KW.



Competitive dimension data was based on published literature available at the time of printing. Actual input power and input current draw product testing was completed by Lincoln Electric personnel in Cleveland, Ohio in March, 2010. Testing results were complete and accurate at the time of posting on www.lincolnelectric.com in April, 2010.



Flextec™ 650

RECOMMENDED ACCESSORIES

GENERAL OPTIONS

Inverter and Wire Feeder Cart

Rear-wheeled cart with front casters and gas bottle platform. Convenient handles allow for easy cable storage. Small footprint fits through 762 mm door. Not intended for use with double head wire

Order K3059-2

Lincoln Flow meter Ar/CO, Dial Order LE250- RG002

Lincoln Flow meter Ar/CO₂ Bobbin Order LE250- RG003



Arc Tracker™

The Arc Tracker[™] monitors information regarding your welding arc by connecting it between any DC welding power source and the work clamp Order K3019-1



Weld Fume Control Solutions

Lincoln Electric offers a wide variety of weld fume control solutions, ranging from portable systems easily wheeled around the shop to shopwide central systems servicing many dedicated welding stations. Request Publication E13.40

STICK OPTIONS

Welding Leads

Electrode lead 50mm2 10m c/w twist-lock holder Order KA1452-8

Work return lead 50mm2 9m c/w work clamp Order KA1452-7

Pigtail 50mm2 c/w lug & female mechconnector Order KA1452-1

Flectrode lead 70mm2 10m c/w twist-lock holder Order KA1452-10

Work return lead 70mm2 9m c/w work clamp

Order KA1452-9

Extension lead 70mm2 10m c/w male & female mechconnector Order KA1452-4 (2 required)

Pigtail 70mm2 c/w lug & female mechconnector Order KA1452-12 (2 required)

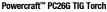
Extension Lead 70mm2 20m c/w male and female mechconnector Order KA1452-13 (2 required)

Remote Output Control

Consists of a control box with choice of two cable lengths. Permits remote adjustment of output. Order K857 for 7.6 m

Order K857-1 for 30 m

TIG OPTIONS



Air-cooled 200 amp torch (2 piece) equipped with valve for gas flow control. 7.6m length. Order PC 26FS-8I-2



Hand Amptrol™

Provides 7.6 m of remote current control for TIG welding. (6-pin plug connection) Order K963-3



Foot Amptrol™

Provides 7.6 m of remote current control for TIG welding. (6-pin plug connection). Order K870



Arc Start Switch

May be used in place of the Foot or Hand Amptrol™. Comes with a 7.6 m cable. Attaches to the TIG torch for convenient finger control to start and stop the weld cycle at the current set on the machine.

Order K814



WIRE FEEDER OPTIONS

Multi-Process Switch Easily switch between CC and CV

Order K3091-1



LF-72 Wire Feeder

A heavy-duty, semi-automatic wire feeder designed for CV MIG and FCAW welding.

K2327-7



LN™-25 PRO Wire Feeder

Portable CC/CV unit for flux-cored and MIG welding, Includes Gas Solenoid & Internal Contactor.

K2613-5A1 includes bonus K126 PRO gun K2613-5A2 includes bonus Magnum® 400 gun



K126PRO Innershield® Gun (for LN™-25 PRO)

For self-shielded wire with 4.5m cable. For 1.7 - 2.4mm wire.

K126-12



The Lincoln Electric Company (Australia) PTY LTD 35 Bryant Street Padstow 2211 Australia 1300 728 720 (AUS) 0800 728 720 (NZ)

www.lincolnelectric.com.au www.lincolnelectric.co.nz

Your Lincoln Flectric Distributor

CUSTOMER ASSISTANCE POLICY

CUSTOMER ASSISTANCE POLICY

Lincoln Electric® business is manufacturing and selling high quality welding equipment, consumables, and outting equipment. Our challenge is to meet the needs of our customers and to exceed their expectations. On occasion, purchasers may ask Lincoln Electric® for advice or information about their use of our products. We respond to our customers based on the best information in our possession at that time. Lincoln Electric® is not in a position to warrant or guarantee such advice and to the extent permitted by law assumes no liability, with respect to such information or advice. As a matter of practical consideration, we also cannot assume any responsibility for updating or correcting any such information or advice once it has been given. The provision of information or advice does not create, expand or alter this warranty.

once it has been given. The provision of information of advice does not cleate, expand or after this warranty. Lincoln Electric® is a responsive manufacturer, but the selection and use of specific products sold by Lincoln Electric® is solely within the control of, and remains the sole responsibility of the customer. Many variables beyond the control of Lincoln Electric® affect the results obtained in applying this type of fabrication methods and service requirements.

Subject to Change - This information is accurate to the best of our knowledge at the time of printing

